# **PROJECT WORK 2024-2025**

# <u>CLASS: V - A, B, C, D, E</u>

#### **GUIDELINES TO PARENTS FOR SUMMER VACATION**

PARENTS ALWAYS DESERVE RESPECT AND HONOUR FOR GIVING LIFE, LOVE, CARE AND ALSO NURTURE THEIR CHILDREN. THE MOST OVERWHELMING KEY TO A CHILD'S SUCCESS IS THE POSITIVE INVOLVEMENT OF PARENTS.

So.....

HERE ARE SOME GUIDELINES FOR PARENTS DURING SUMMER VACATIONS.

- ENCOURAGE THEM TO SPEAK IN ENGLISH AT HOME.
- DRILLING OF TABLES, SPELLINGS, ETC SHOULD BE DONE.
- DEVELOP THE HABIT OF READING STORY BOOKS/NEWSPAPERS TO THE CHILDREN.
- KEEP A STRICT WATCH ON THEM WHILE THEY USE MOBILE.
- ALLOW THEM TO WATCH TV FOR A SHORT DURATION.
- ASK THEM TO PLAY OUTDOOR GAMES.
- ASK THEM TO HELP YOU IN HOUSEHOLD AFFAIRS.
- SPEND QUALITY TIME WITH THE CHILDREN.



#### PROJECT WORK 2024-2025

# **ENGLISH**

# CLASS : V - A, B, C, D, E

# ENGLISH - 1 (LANGUAGE)

Book: SRIJAN COMPREHENSION WITH COMPOSITION

Read the given comprehensions and do the all the exercises given at the back of the comprehension. (do it in the book)

- 1. A young storyteller
- 2. Life of eskimos
- 3. Mohan buys spectacles
- 4. Sunderbans
- 5. Uncle podger

# <u>HOLIDAY HOMEWORK:</u>

- 1. READ ALL THE LESSONS OF TERM-I
- 2. LEARN HARD WORDS AND WORDS MEANINGS.
- 3. DO ONE PAGE WRITING EVERY DAY.
- 4. LEARN ALL THE POEMS OF TERM-I

### <u>ENGLISH – II (LITERATURE)</u>

#### **Project Work:**

10 Marks

Follow all the instructions given carefully

This work will be done in English literature copy.

Put the heading (project work)

## SARA COLERIDGE (POET)

- 1. WHO WAS SARA COLERIDGE?
- 2. STICK A PICTURE OF SARA COLERIDGE.
- 3. CREATE A TIME LINE OF HER LIFE HIGHLIGHTING THE IMPORTANT EVENTS AND MILESTONES.(NOT MORE THEN FIVE LINES)
- 4. WRITE A POEM COMPOSED BY SARA COLERIDGE RELATED TO NATURE.

Vincit Omnia Veritas

5. STICK PICTURES RELATED TO THE POEM.

#### PROJECT WORK 2024-2025

# <u>HINDI</u>

# CLASS : V - A, B, C, D, E

# HINDI –I (LANGUAGE)

# HOLIDAY HOMEWORK:

- 1. Read all the lessons of Term 1
- 2. Learn the definitions, विलोम, पर्यायवाची, अनेकार्थक शब्द
- 3. Practice अपठित गद्यांश,.
- 4. Practice कहानी लेखन, अनेकार्थक शब्द
- 5. Complete your Project Work

# HINDI – II (LITERATURE)

it Omnia Verita<sup>s</sup>

- 1. Read all the lessons of Term 1.
- 2. Learn hard words and word meanings.
- 3. Do one page writing every day.
- 4. Learn all the Poems of Term-1
- 5. Complete your Project Work.

Hindi Projects Term 1 2024-2025 Class- V (A,B,C,D,E)

#### HINDI LITERATURE

स्वतंत्रता संग्राम में भाग लेने वाले कोई पाँच महापुरुषों के नाम लिखकर उनका स्लोगन लिखिए तथा एक- एक चित्र भी चिपकाइए।

Do this Project in your Hindi Literature copy.

#### Hindi Language

दी गई वर्ग पहेली में से कोई पाँच संज्ञा शब्द छाँटकर लिखिए तथा उनके चित्र भरिए

भा	र	ਰ	ग	गो
लू	श	बु	रा	ई
श	ह	द	<b>ਹਾਂ</b>	गा
मि	र	वा	ਸ	हि
চা	गु	ई	क	ਸ
स	च्छा	ग	क्षा	ग

Do this Project in your Hindi Language Copy.

#### PROJECT WORK 2024-2025

**10 Marks** 

### **MATHEMATICS**

<u>CLASS : V - A, B, C, D, E</u>

# HOLIDAY HOMEWORK:

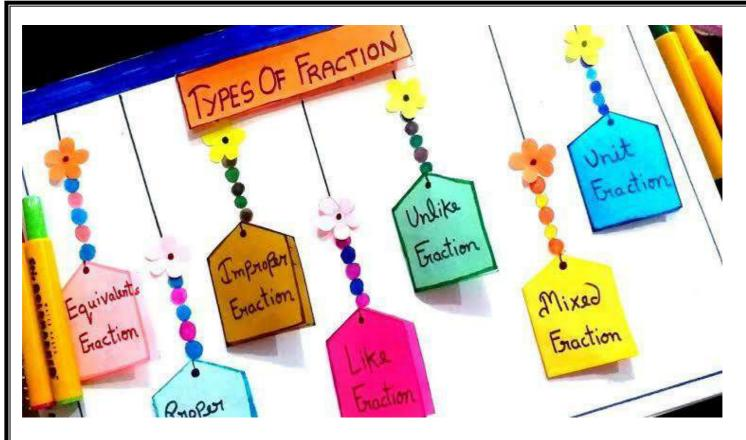
Practice all the sums and examples of Ch. 1 in your practice/rough notebook.

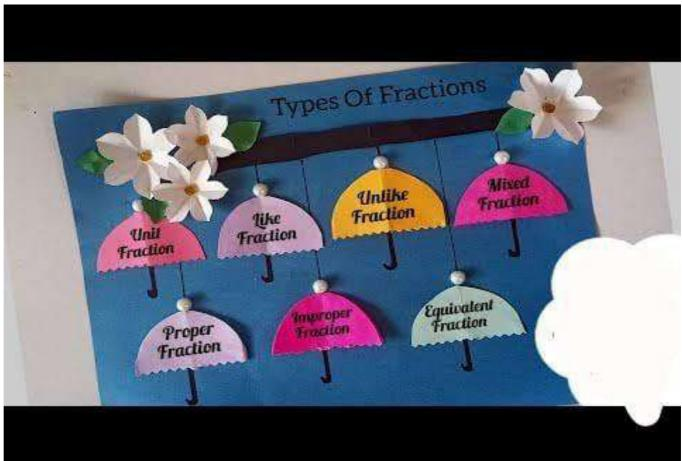
# PROJECT WORK:

On an A4 sheet/scrap book sheet (or any colourful sheet of Maths register size) show different types of fractions like like fractions,Unlike fractions, Proper fractions,Improper fractions,Unit fraction, Mixed fractions and Equivalent fractions ( see book pg. No. 47 and 48) using colourful papers. At last, paste that A4 sheet/scrap book sheet (or any colourful sheet of Maths register size) in your Maths register.

For your reference I am sending a video and few photos.







PROJECT WORK 2024-2025

**10 Marks** 

### **SCIENCE**

# CLASS : V - A, B, C, D, E

# HOLIDAY HOMEWORK:

- 1. Read all the Lessons of Term-I
- 2. Learn all the Work Done in Book and Notebook
- 3. Practice the Diagrams

# **PROJECT WORK:**

- 1. Paste pictures of 5 biodegradable and 5 non biodegradable wastes in your science notebook
- 2. Draw the symbols of 5 R's in your science notebook.(Pg 123)

(Note: Paste the pictures on the blank side of your science interleaf notebook.)

Péncit Omnia Veritab

#### PROJECT WORK 2024-2025

**10 Marks** 

# SOCIAL SCIENCE

# CLASS : V - A, B, C, D, E

# HOLIDAY HOMEWORK:

- 1. Read all the Lessons of Term-I.
- 2. Learn all the Work Done in Book and Copy

# **PROJECT WORK:**

HISTORY

Visit an old building like the Post Office, or a historical monument or a museum etc.

Find out the following information regarding it:

- 1. Who built it?
- 2. When was it built?
- 3. What is special about the building?

Do this project work in your History notebook.

Stick pictures related to your work.

PROJECT WORK 2024-2025

**10 Marks** 

## **GEOGRAPHY**

### $\underline{CLASS: V - A, B, C, D, E}$

# **HOLIDAY HOMEWORK:**

Learn chap 1 and 2.

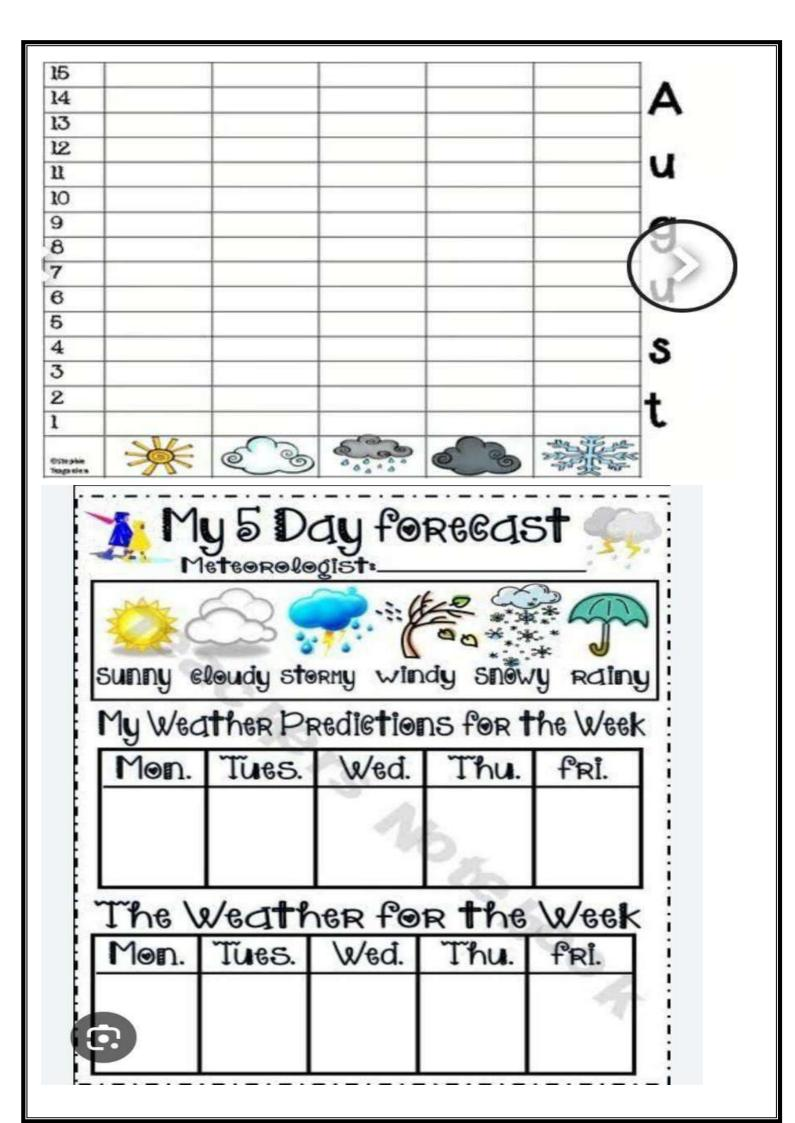
# **PROJECT WORK:**

Note the climate and weather of any five cities or places for 10 days of your holidays and make a chart depicting the maximum and minimum temperature. In your notebook use your creative minds.

G

SCHO

sunny	A
cloudy	u
rainy	9
Foggy	u
mouy to St at	S
	τ
	Ostephie Tegesten



#### PROJECT WORK 2024-2025

**10 Marks** 

#### **FRENCH**

### CLASS : V - A, B, C, D, E

# **BONJOUR LES ÉTUDIANTS !**

### HOLIDAY HOMEWORK:

- 1. Please learn all the work done in book and notebook.
- 2. Learn the Word Meanings.

# PROJECT WORK:

FOLLOW ALL THE INSTRUCTIONS GIVEN CAREFULLY

THIS WORK WILL BE DONE ON AN ART SHEET (ANY COLOUR)

- 1. WRITE A SHORT POEM (4-5 LINES) RELATED TO NATURE.
- 2. STICK OR DRAW PICTURES RELATED TO THE POEM.
- 3. DECORATE YOUR WORK.
- 4. YOU WILL FIND ALL THE RELEVANT INFORMATION ON THE INTERNET.

Strictly follow all the instructions.

Do neat work.

Project work will be collected on the day school opens in July

#### **PROJECT WORK 2024-2025**

### **SANSKRIT**

# <u>CLASS : V - A, B, C, D, E</u>

### **HOLIDAY HOMEWORK:**

- GHSCH00 1. Read all the lessons of Term-1
- 2. Learn hard word and word meanings.
- 3. Do one Page writing everyday.
- PROJECT WORK:
- समाचार पत्र पत्रिकाओं में से संस्कृत के पांच आकारांत
- पुल्लिंग शब्द तथा पांच आकारांत स्त्रीलिंग शब्द चुनकर
- उनके चित्र काटे। और इन चित्रों की सहायता से अपनी
- कॉपी में एक सुंदर कोलाज तैयार करके संस्कृत में उनके
- नाम भी लिखिए।
- Do this project work in your Sanskrit copy. <sup>noit</sup> Omnia Verit<sup>a s</sup>

